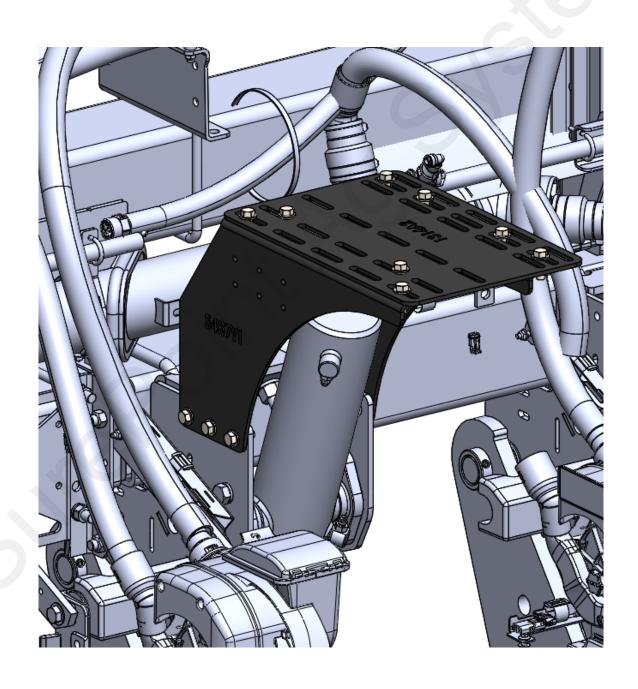


396-5468Y1 Massey Over Tire Pump Mount Installation Instructions

Kit Number: 515-03-301100

Kit Description: Massey Over Tire Pump Mount



Revised: 7/21/2023

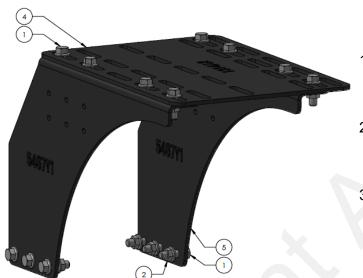


Step 1

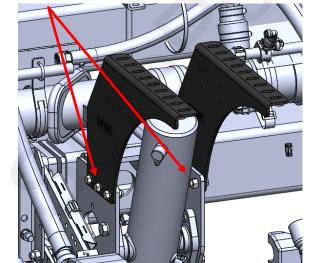
Parts List and Installation Instructions 515-03-301100

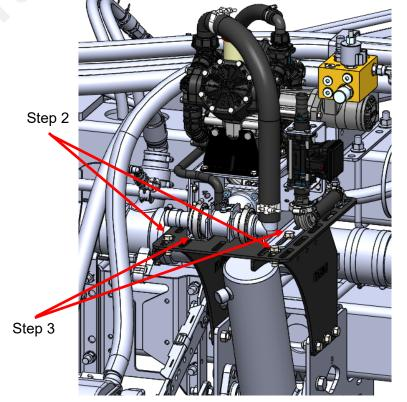
Massey Over Tire Pump Mount

ITEM NO.	PART NUMBER	DESCRIPTION	QTY.
1	307-080108-5	Flange Bolt - 1/2" x 1-1/2" G5	14
2	325-08	Top Lock Flange Nut, 1/2"-13 - G5	14
3	396-5468Y1	Massey Over Tire Pump Mounting Instructions	1
4	400-1314A2-BK	Over Tire Pump Mount - Top Plate	1
5	400-5467Y1-BK	Massey Over Tire Pump Mount - Side Rail	2



- 1. Mount 400-5467Y1 to the support plate using three (3) 1/2" x 1-1/2" flange head bolts and top lock nuts.
- 2. Mount 400-1314A2 on top of both 400-5467Y1 using four (4) 1/2" x 1-1/2" flange head bolts and top lock nuts.
- 3. Mount pump to 400-1314A2 using four (4) 1/2" x 1-1/2" flange head bolts and top lock nuts.





396-5468Y1 - Massey Over Tire Pump Mount Installation Instructions

Page 2 © 2023 SurePoint Ag Systems, Inc.

Revised: 7/21/2023