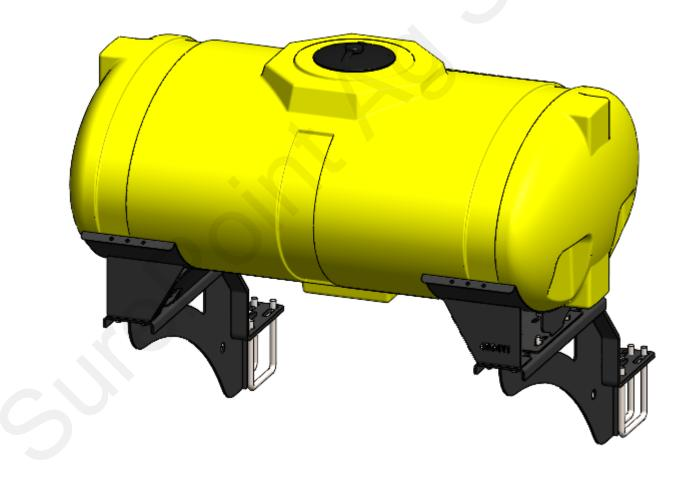


## **396-5147Y1** John Deere DB60 Wing Mounted Tank Kit Mounting Instructions

## Planter Manufacturer: JOHN DEERE

Kit Number: 530-01-450560 Description: John Deere DB60 Wing Mounted Tanks - 2-200 Gallon





SurePoint Ag Systems Fertilizer Tank Safety and Warnings



SurePoint Ag Systems <u>does not</u> recommend transporting your implement with full fertilizer tanks. Doing so can result in damage to brackets and implement.



Remember to wear proper PPE (*Personal Protective Equipment*) when installing SurePoint Ag Systems fertilizer tank kits. Proper PPE includes gloves, foot and eye protection, and hearing protection.

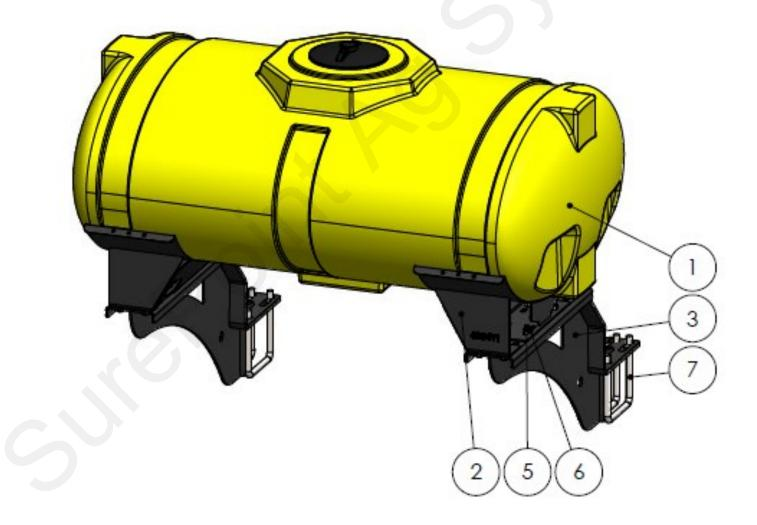
SurePoint Ag Systems fertilizer application systems require winterization when not in use. Refer to your product manual for winterization procedures.

Failure to follow the above warnings can result in personal injury, damage to your SurePoint Ag Systems products, and damage to your implement.



Parts List and Exploded View

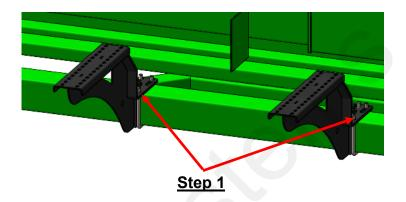
ITEM NO.	PART NUMBER	DESCRIPTION	QTY.
1	727-01-HE0200-41-Y	200 Gallon Elliptical Tank - Yellow	2
2	420-4694Y1	200 Gallon Elliptical Tank Saddle	4
3	420-4966Y1	Kinze 16R Wing Mount Tank Bracket	4
4	330-08	1/2" Flat Washer	32
5	300-080108-5	1/2" x 1-1/2" Hex Head Bolt - G5	32
6	323-08	1/2" Flange Nut	32
7	380-1060	3/4" U-bolt Kit - fits 7" x 7" tube	8
8	525-2055	2" Tank Strap Kit	4

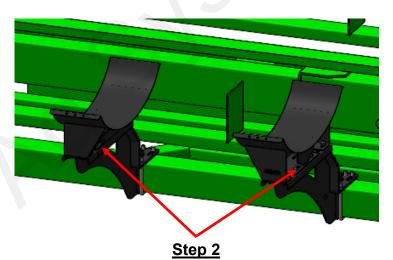



## Step by Step Instructions

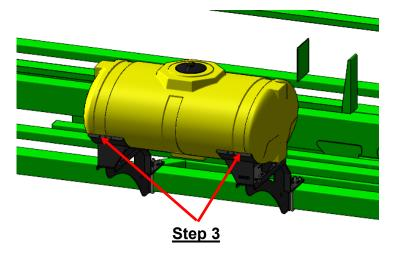


- Loosely bolt the 4966Y1 brackets to the 7"x7" wing bar using the provided U-Bolts. Refer to the saddle configurations below when mounting brackets. Place you brackets where they need to be and mount the saddles to the brackets in the configuration that matches.
- 2. Place the tank saddles on top of the brackets and loosely bolt them on using the provided 1/2" hardware.
- 3. Place the tank in the saddles. Using the provided tank strap kits, tighten the tank down to the saddles.
- 4. Tighten all the saddle hardware, followed by the U-Bolts. Before tightening be sure to check your tank for clearance from markers or any obstructions.
- 5. Tighten the tank straps again after the first filling.









396-5147Y1 - John Deere DB60 Wing Mounted Tanks Instructions

Page 4 © 2021-2024 SurePoint Ag Systems, Inc.