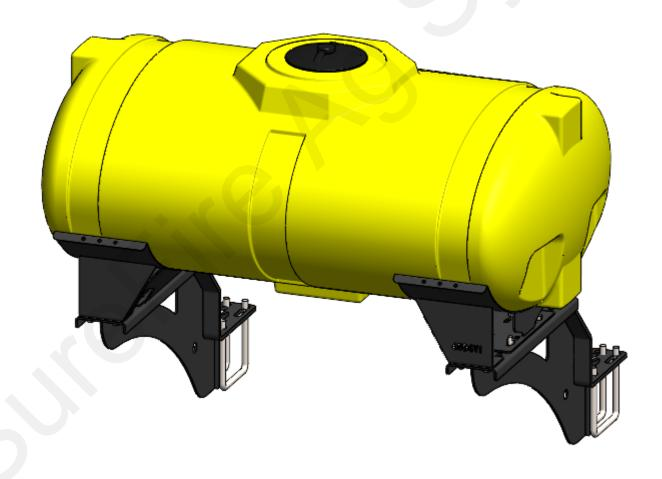


396-5147Y1 John Deere DB60 Wing Mounted Tank Kit Mounting Instructions

Planter Manufacturer: JOHN DEERE

Kit Number: 530-01-450560

Description: John Deere DB60 Wing Mounted Tanks - 2-200 Gallon

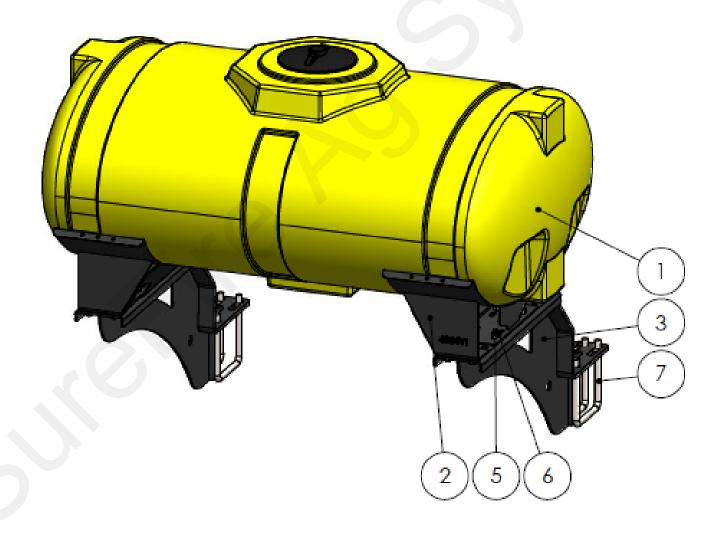


Revised: 9/7/2021



Parts List and Exploded View

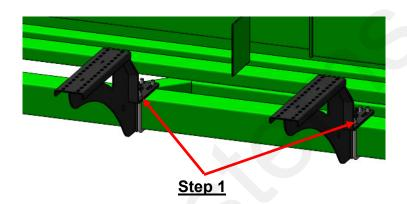
ITEM NO.	PART NUMBER	DESCRIPTION	QTY.
1	727-01-HE0200-41-Y	200 Gallon Elliptical Tank - Yellow	2
2	420-4694Y1	200 Gallon Elliptical Tank Saddle	4
3	420-4966Y1	Kinze 16R Wing Mount Tank Bracket	4
4	330-08	1/2" Flat Washer	32
5	300-080108-5	1/2" x 1-1/2" Hex Head Bolt - G5	32
6	323-08	1/2" Flange Nut	32
7	380-1060	3/4" U-bolt Kit - fits 7" x 7" tube	8
8	525-2055	2" Tank Strap Kit	4

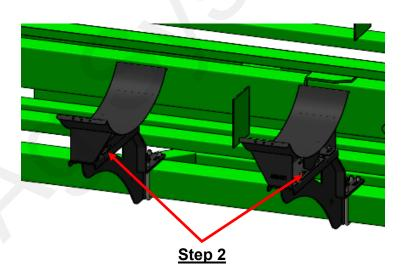




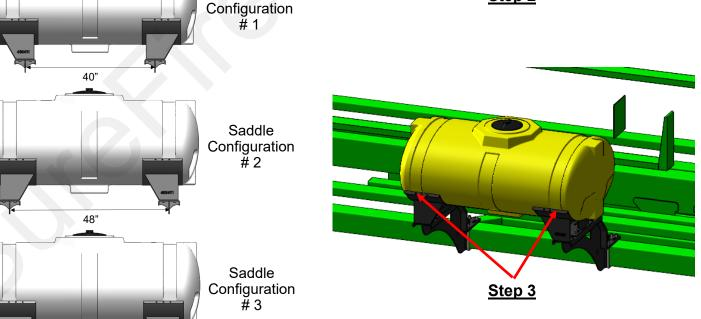
Step by Step Instructions

- Loosely bolt the 4966Y1 brackets to the 7"x7" wing bar using the provided U-Bolts. Refer to the saddle configurations below when mounting brackets. Place you brackets where they need to be and mount the saddles to the brackets in the configuration that matches.
- 2. Place the tank saddles on top of the brackets and loosely bolt them on using the provided 1/2" hardware.
- 3. Place the tank in the saddles. Using the provided tank strap kits, tighten the tank down to the saddles.
- 4. Tighten all the saddle hardware, followed by the U-Bolts. Before tightening be sure to check your tank for clearance from markers or any obstructions.
- 5. Tighten the tank straps again after the first filling.





Revised: 9/7/2021



Saddle

396-5147Y1 - John Deere DB60 Wing Mounted Tanks Instructions

44"

Page 3 © 2021 SureFire Ag Systems, Inc.