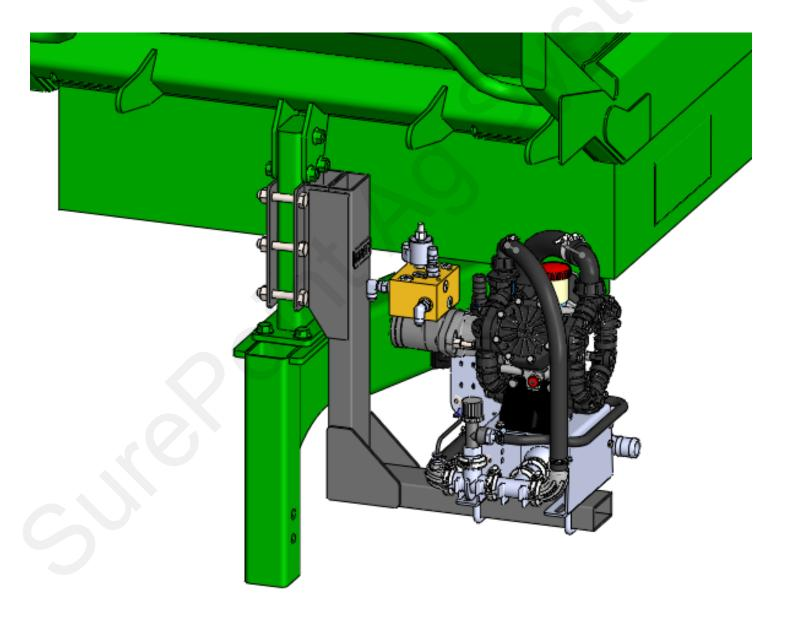


396-4439Y1

John Deere 1725C (16R) & DR (16R30/18R30) 55bu CCS Pump Mounting Bracket Install Instructions

John Deere: 1725C (16R) & DR (16R30/18R30) 55bu CCS Planter

Kit Number: 515-03-200600 & 515-03-200630



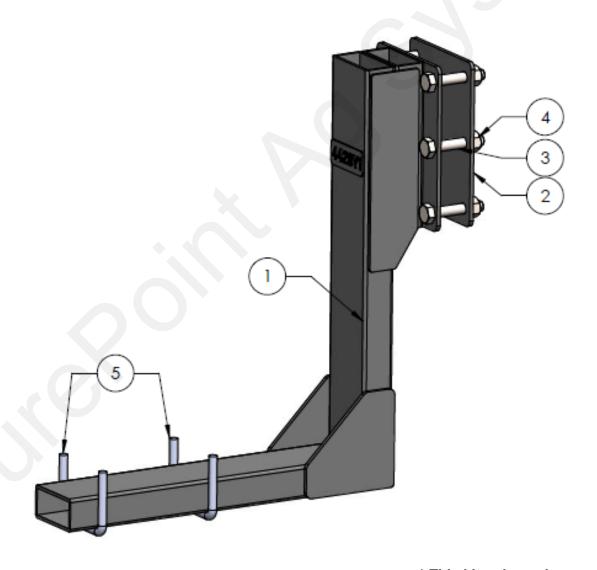
* This kit only works on planters with 55bu CCS hoppers



Parts List and Exploded View

Kit Number: 515-03-200600 & 515-03-200630

ITEM NO.	PART NUMBER	DESCRIPTION	QTY.
1	410-4429Y1	JD 1725C - PumpRight Pump Bracket - Weldment	1
2	14 -44 44 	JD 1725C - 7"x6"x1/4" Backer Plate (Fits 4" wide vert toolbar)	1
3	300-100308-5	5/8" x 3-1/2" Hex Head Bolt - G5	6
4	323-10	5/8" Flange Nut	6
5	380-1037	1/2" U-bolt Kit - Fits 4" x 2" tube (4" opening) includes flange nuts	2



* This kit only works on planters with 55bu CCS hoppers

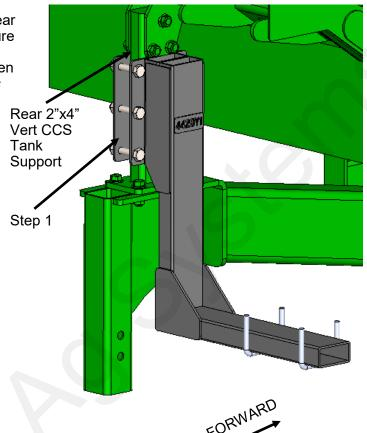


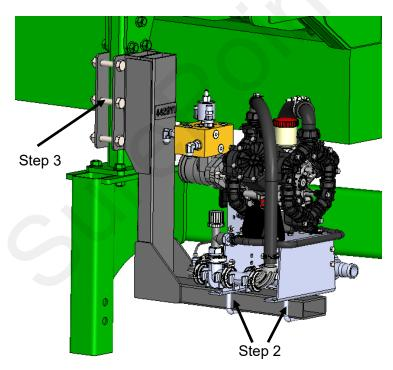
Step by Step Instructions

 Mount 410-4429Y1 PumpRight Bracket to Rear CCS Vertical 2"x4" Support as shown in picture to the right using the supplied 410-4424Y1 Backer Plate and 5/8" hardware. Do not tighten to allow for adjustment in future steps. * This bracket only works on 55bu CCS planters









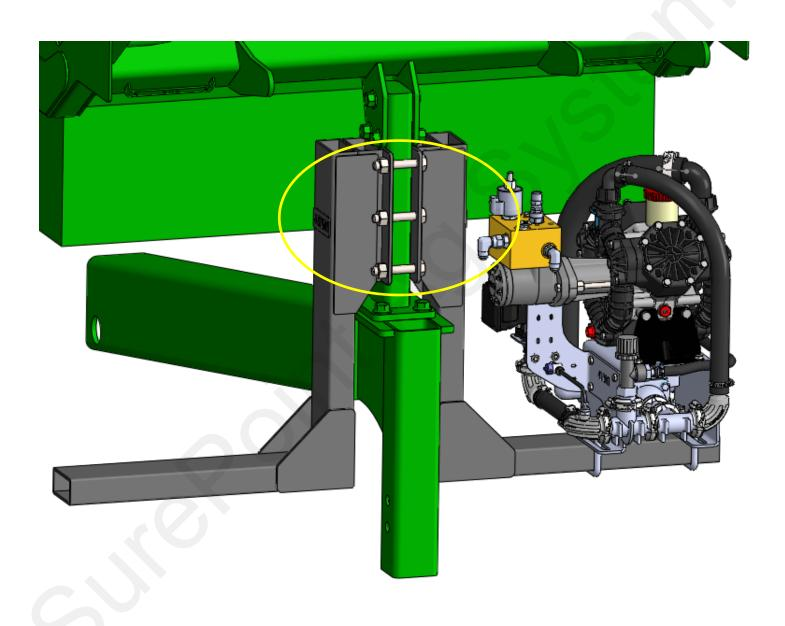
- Mount PumpRight Pump on Horizontal bar of 410-4429Y1 Bracket using the supplied 1/2" U-bolts. Pump can be mounted 180 degrees from what picture on left shows per your preference on pump inlet and outlet locations.
- 3. Tighten 5/8" bolts once there is sufficient head clearance between bottom of CCS Tank and Top of Pump.

* This kit only works on planters with 55bu CCS hoppers



Step by Step Instructions If planter requires two PR Pumps

Do not use the supplied 410-4424Y1 Backer Plates and bolt both 410-4429Y1 PumpRight Brackets together with the supplied 5/8" hardware to the rear CCS vert 2"x4" support as shown in picture below.



* This kit only works on planters with 55bu CCS hoppers