

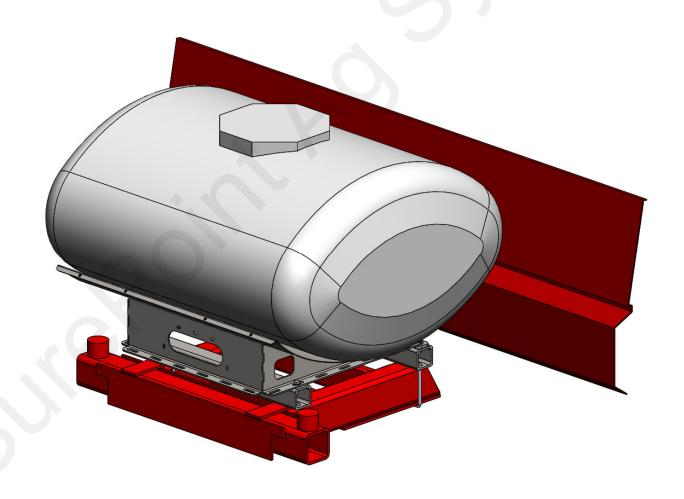
# 396-001190

## Tank Mounting Instructions SurePoint 400 and 500 Gallon Elliptical Tank Sunflower 9434

**Drill Manufacturer:** 

**Kit Numbers:** 

551-01-100500: 400 Gallon 551-01-100750: 500 Gallon

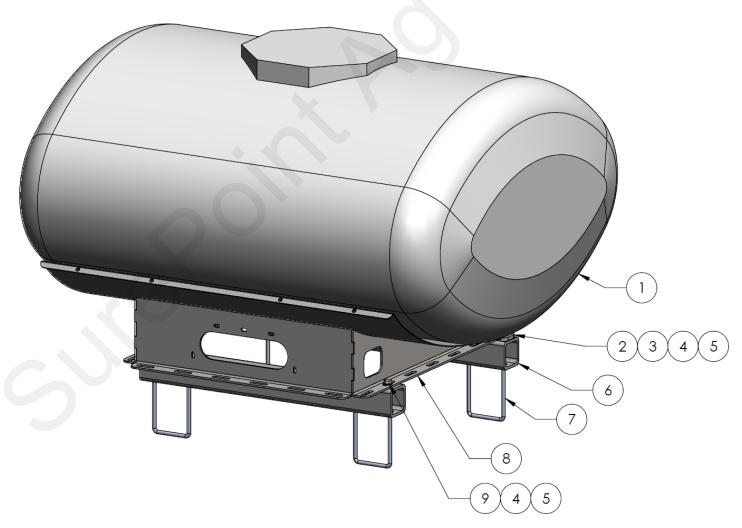




# Parts List and Exploded View

551-01-100500: 400 Gallon

ITEM NO.	PART NUMBER	DESCRIPTION	QTY.
1	727-01-HE00400	Elliptical Tank - 400 Gallon	1
2	421-1332A1-BK	3" X .5" SPACER	2
3	300-100208-5	5/8" x 2-1/2" HCS G5	2
4	330-10	5/8" Flat Washer	4
5	323-10	5/8" Flange Nut	4
6	421-1331A1-BK	4" X 40" X .375" TUBING	2
7	380-1014	1/2" x 5" x 8-1/2" Square Bend U-Bolt	4
8	421-1333A2-BK	400 Gallon Elliptical Black Cradle	1
9	300-100200-5	5/8" x 2" HCS G5	2
10	525-3000	3" Tank Strap Kit for 400 - 1000 gal tank	2

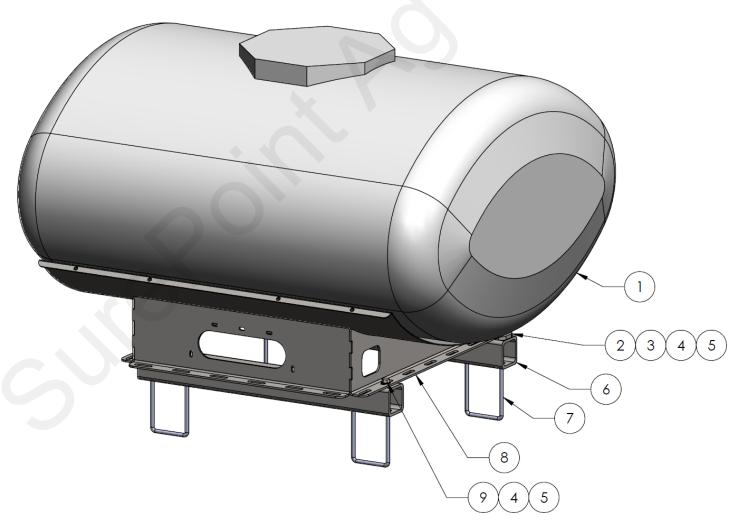




# Parts List and Exploded View

551-01-100750: 500 Gallon

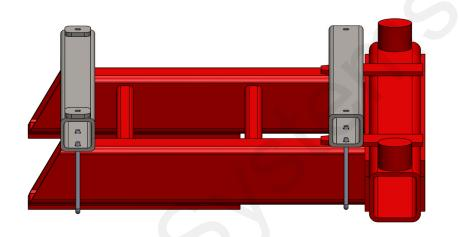
ITEM NO.	PART NUMBER	DESCRIPTION	QTY.
1	727-01-HE00500	Elliptical Tank - 500 Gallon	1
2	421-1332A1-BK	3" X .5" SPACER	2
3	300-100208-5	5/8" x 2-1/2" HCS G5	2
4	330-10	5/8" Flat Washer	4
5	323-10	5/8" Flange Nut	4
6	421-2097A1-BK	4" Tube for Sunflower 500 Gal Tank	2
7	380-1029	1/2" U-Bolt Kit - 5" x 11-1/2" tube	4
8	421-1329A2-BK	500 Gallon Elliptical Black Cradle	1
9	300-100200-5	5/8" x 2" HCS G5	2
10	525-3000	3" Tank Strap Kit for 400 - 1000 gal tank	3





## Step by Step Instructions

- Loosely U-bolt the 4"x4" supports across the frame of the drill in front of the center section.
- 2. Set spacers on rear support. The spacers are necessary to have the tank set level with the drill frame.

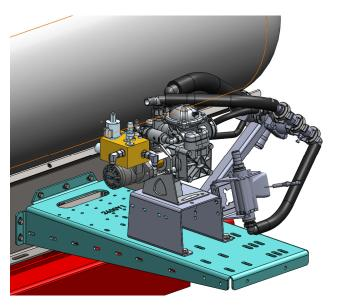




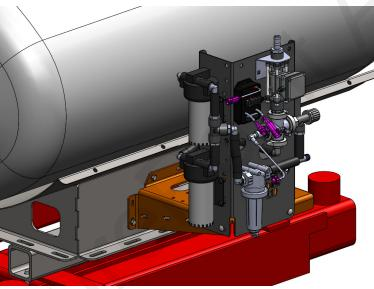
- 3. Set the tank cradle on the 4"x4" supports. Bolt down with 5/8" bolts (2" bolts in the front, 2-1/2" bolts in the rear), washers, and flange nuts.
- Set and strap tank into place on the cradle. Open the center section lid to ensure that the tank does not interfere with the lid opening.
- 5. Tighten down U-bolts from step 1.



### Optional/Related Items



PumpRight Bracket Kit Kit Number: 515-203200 Instruction sheet for this kit: 396-2613Y1



Tower Bracket Kit
Kit Number: 511-100850
Instruction sheet for this kit:
396-2648Y1

Revised: 5/24/2022

Tank Fill Kit: 555-101350

**Tower Discharge Kit: 556-1001** 

PumpRight Discharge Kit: 520-00-103600

Instruction Sheet: 396-2645Y1




### Optional/Related Items

#### **Manifold Kit Numbers:**

Instruction sheet for these kits: 396-2619Y1

**553-01-30000**: 30' 7.5" spacing **553-01-30500**: 30' 10" spacing **553-01-40000**: 40' 7.5" spacing **553-01-40500**: 40' 10" spacing



Revised: 5/24/2022

#### **Stainless Steel Tubes:**

270-1242A1 (shown below)

270-9431-96

