


396-4200Y1 Universal Front/Rear of Bar Tank SurePoint Mount Kit Installation Instructions

Kit Number: 530-00-100500 Kit Description: Universal Front/Rear of Bar Tank Mount Kit (Fits 4-7" Tall Toolbar)





SurePoint Ag Systems Fertilizer Tank Safety and Warnings



SurePoint Ag Systems <u>does not</u> recommend transporting your implement with full fertilizer tanks. Doing so can result in damage to brackets and implement.



Remember to wear proper PPE (*Personal Protective Equipment*) when installing SurePoint Ag Systems fertilizer tank kits. Proper PPE includes gloves, foot and eye protection, and hearing protection.

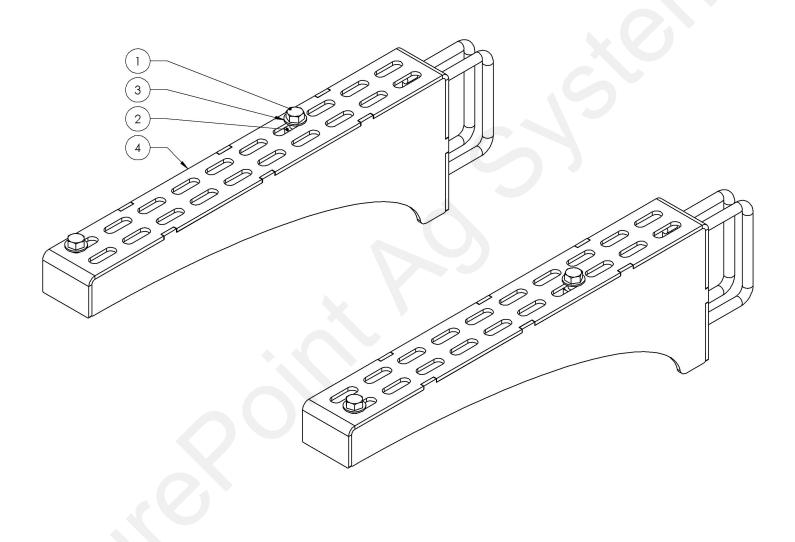
SurePoint Ag Systems fertilizer application systems require winterization when not in use. Refer to your product manual for winterization procedures.

Failure to follow the above warnings can result in personal injury, damage to your SurePoint Ag Systems products, and damage to your implement.



Parts List and Exploded View

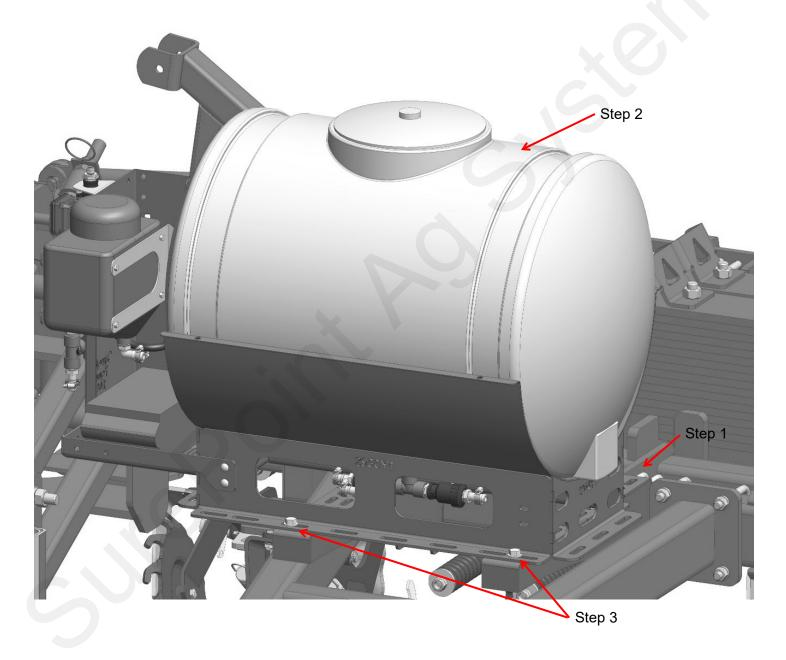
ITEM NO.	PART NUMBER	DESCRIPTION	QTY.
1	300-100108-5	5/8" x 1-1/2" Hex Head Bolt - G5	4
2	323-10	5/8" Flange Nut - G5	4
3	330-10	5/8" Flat Washer - G5	4
4	420-3171Y1-BK	Rear Frame Tank Mount	2





Step by Step Instructions

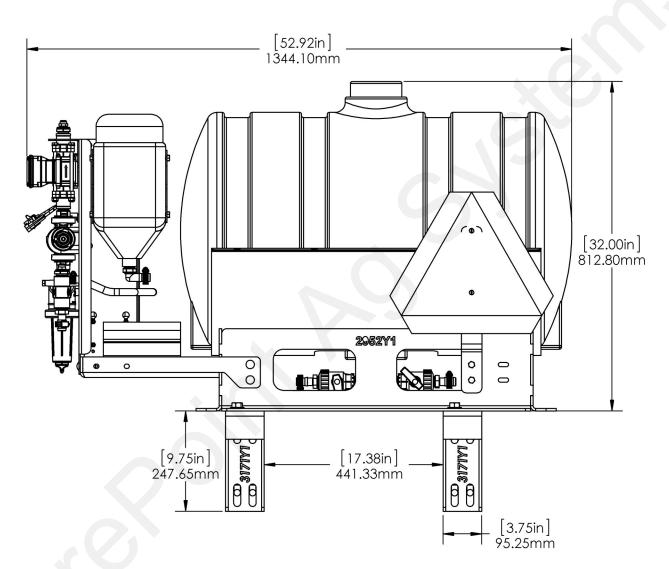
- 1. Using four (4) u-bolt kits provided, attach P/N 400-3171Y1 to front/rear frame as shown.
- 2. Position tank assembly on the tank brackets and check for clearance with wheels, row units, etc.
- 3. Fasten tank assembly to tank mounting brackets using four (4) 5/8" x 1-1/2" hex head bolts flat washers and flange nuts.





General Dimensions SurePoint Catalyst™ 55 System

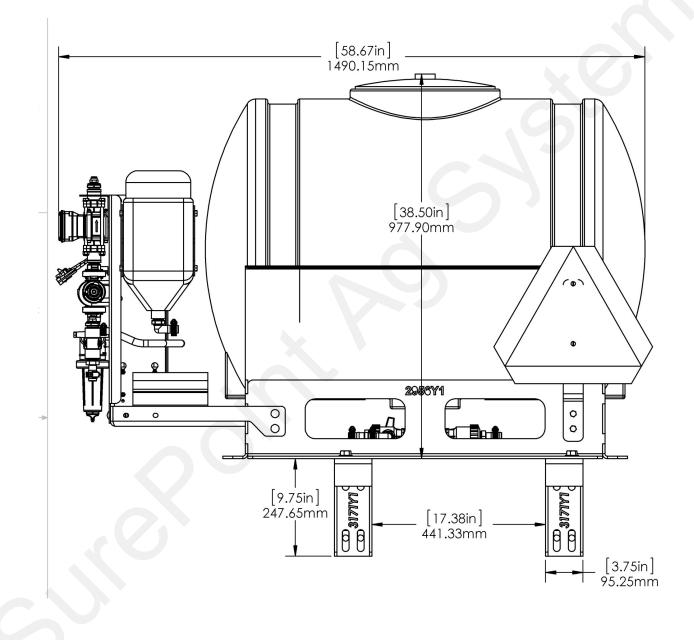


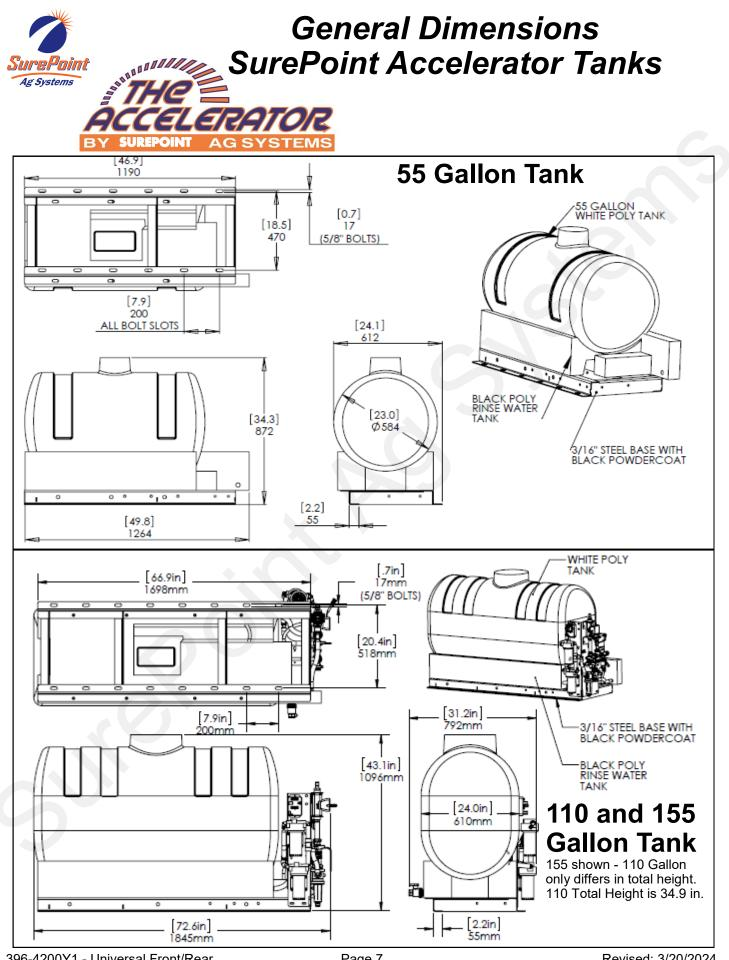




General Dimensions SurePoint Catalyst™ 110 System







396-4200Y1 - Universal Front/Rear Bar Tank Mount Instruction Sheet

Page 7 © 2015-2024 SurePoint Ag Systems, Inc.

Revised: 3/20/2024