


# 396-4200Y1

# Universal Front/Rear of Bar Tank Mount Kit Installation Instructions

Kit Number: 530-00-100500

Kit Description: Universal Front/Rear of Bar Tank Mount Kit

(Fits 4-7" Tall Toolbar)

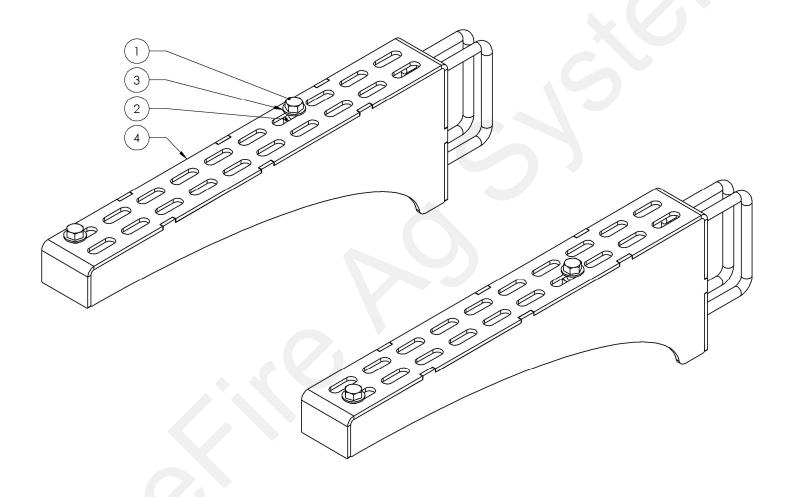


Revised: 2/21/2019



# Parts List and Exploded View

ITEM NO.	PART NUMBER	DESCRIPTION	QTY.
1	300-100108-5	5/8" x 1-1/2" Hex Head Bolt - G5	4
2	323-10	5/8" Flange Nut - G5	4
3	330-10	5/8" Flat Washer - G5	4
4	420-3171Y1-BK	Rear Frame Tank Mount	2

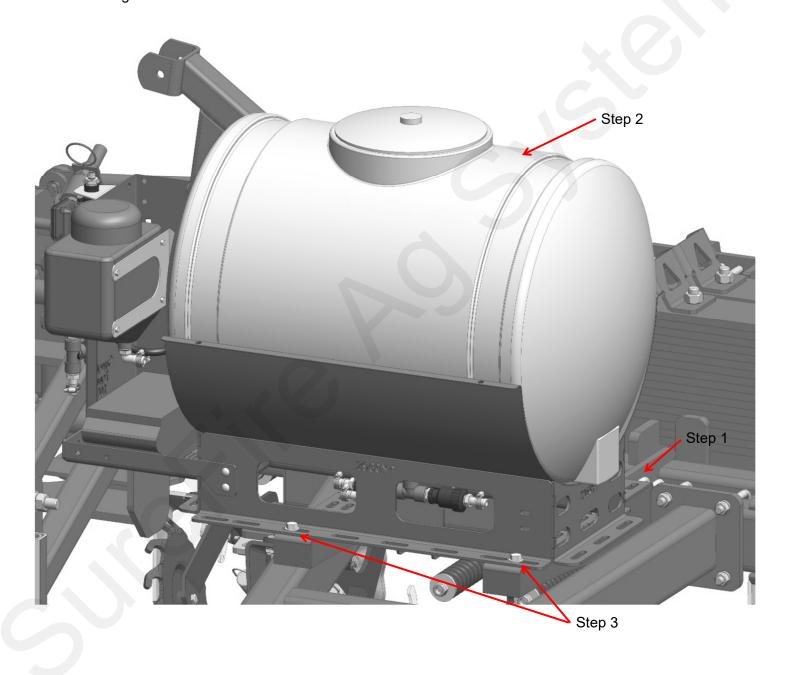


Revised: 2/21/2019



#### Step by Step Instructions

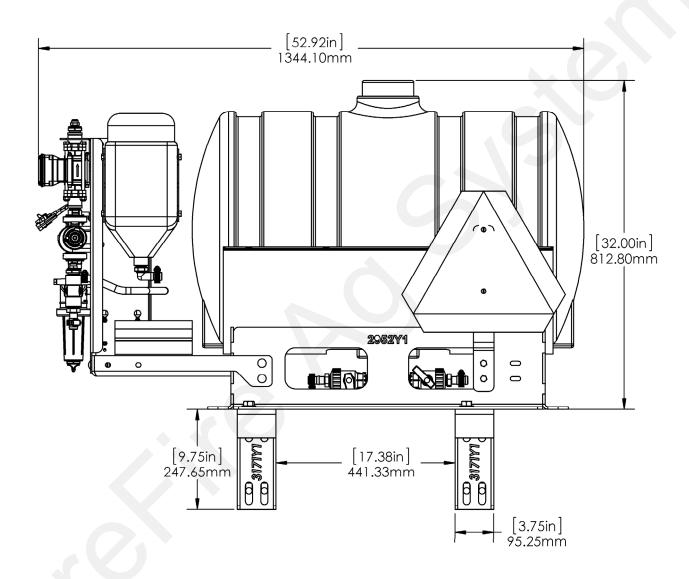
- 1. Using four (4) u-bolt kits provided, attach P/N 400-3171Y1 to front/rear frame as shown.
- 2. Position tank assembly on the tank brackets and check for clearance with wheels, row units, etc.
- 3. Fasten tank assembly to tank mounting brackets using four (4) 5/8" x 1-1/2" hex head bolts flat washers and flange nuts.





### General Dimensions SureFire Catalyst™ 55 System

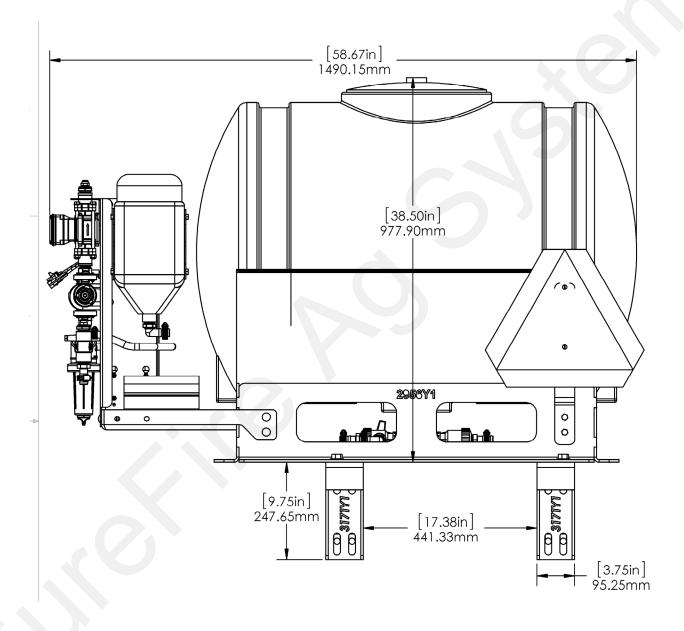






# General Dimensions SureFire Catalyst™ 110 System



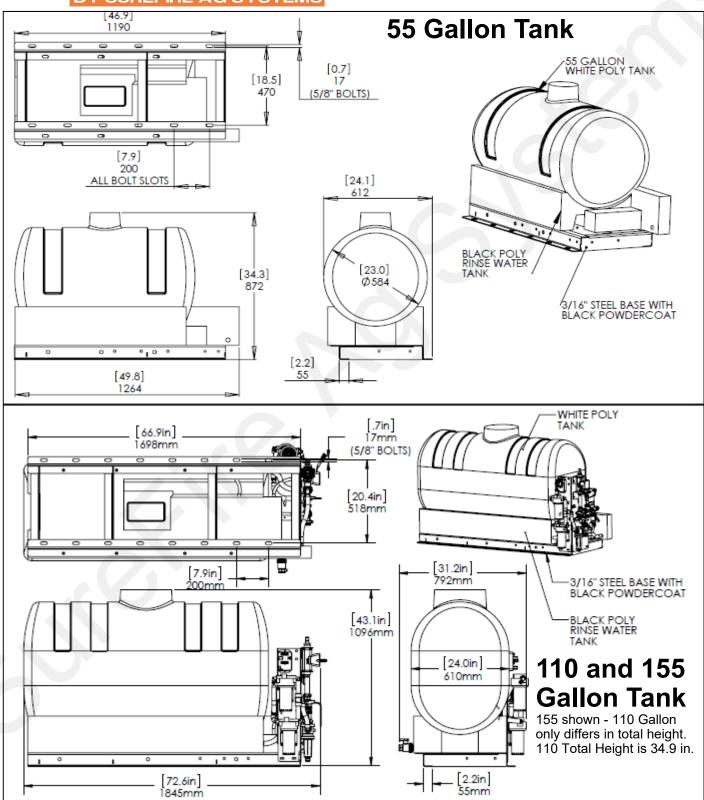


Revised: 2/21/2019



# General Dimensions SureFire Accelerator Tanks





Page 6 © 2015 SureFire Ag Systems, Inc.