

396-001700 Case iH 60ft (24R30) Front Fold

400 Gallon Hitch Mount

Tank Instructions

Planter Manufacturer:



Kit Number: 530-02-150750

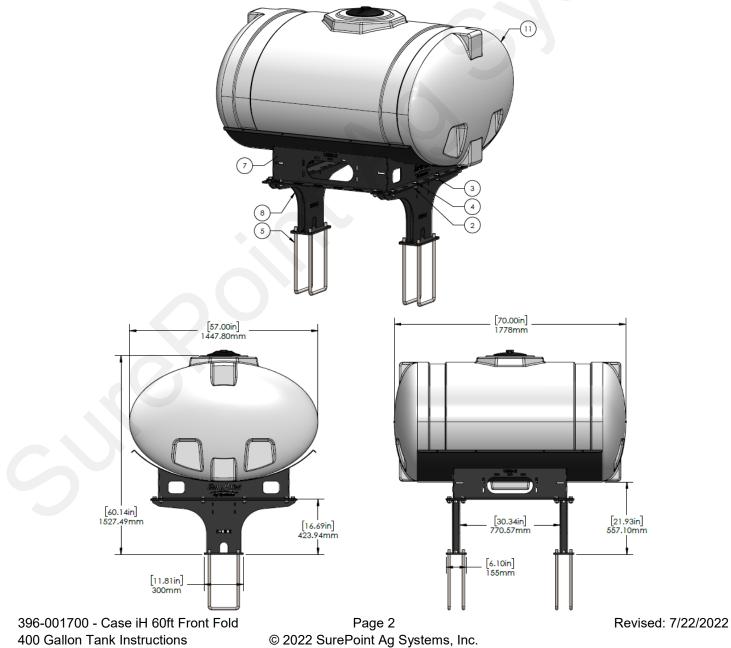
Description: Case iH 1250/1255 24R30 - 400 Gal Elliptical Hitch Mount Tank Kit





Parts List and Install Dimensions

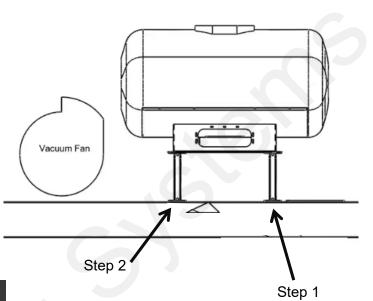
ITEM NO.	PART NUMBER	DESCRIPTION	QTY.
1	280-100-AG200	1" AG200 Bulk	10
2	300-100180-5	5/8" x 1-1/2" Hex Head Bolt - G5	12
3	323-10	5/8" Flange Nut	12
4	330-10	5/8" Flat Washer	12
5	380-1067	3/4" U-Bolt Kit - fits 8" x 16" tube (8" opening) includes Flat & Lock	4
		washers, nuts	
6	396-001700	Case 24R30 Front Fold 400 Gal Hitch Mount Tank Instructions	1
7	421-1333A2-BK	400 Gallon Elliptical Cradle	1
8	421-2020A1-BK	Planter Hitch Mount for Tank Cradle (400 or 500 Gallon)	2
9	521-00-100285	Tank Overflow Assembly Bag for 400-750 Gallon Tanks	1
10	525-3000	3" Tank Strap Kit for 400 - 1000 gal tank (one strap per kit)	2
11	727-01-HE0400-57-V	/ Elliptical Tank - 400 Gal - White	1

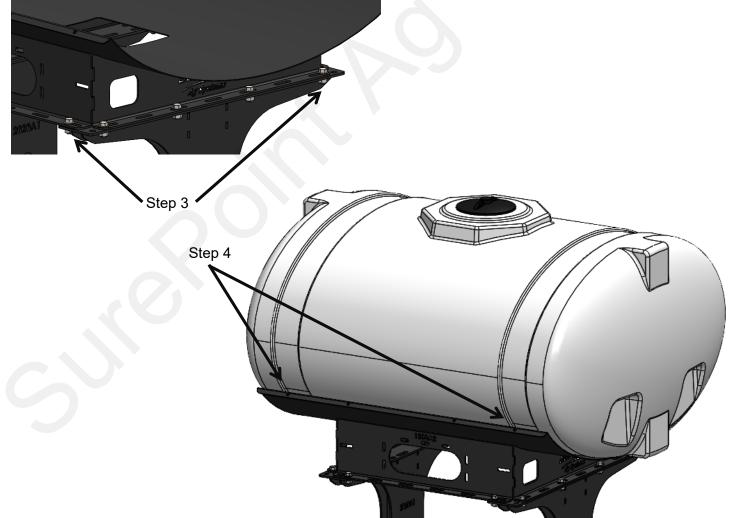




Step by Step Instructions

- Loosely mount 2020A1 pedestal slightly ahead of the plate welded onto hitch. Secure onto hitch using u-bolts provided.
- Loosely mount a second 2020A1 pedestal in front of the wing fold cylinder mount. Secure onto hitch using u-bolts provided.
- Loosely mount tank cradle on both pedestals using twelve (12) 5/8" x 1-1/2" hex head bolts, washers, and nuts.
- 4. Install tank with provided tank straps and tighten them down. *Tighten once again, after filling tank.*
- 5. Tighten bolts after checking for clearance and any obstructions.





Page 3 © 2022 SurePoint Ag Systems, Inc.