

396-001610

SureFire Tank Saddles 38" Sure Point Diameter 200 & 300 Gallon Round **Tanks**

- 200 gallon and 300 gallon 38 inch round tanks are supported by 38" tank saddles. Two saddles are required for each tank. The 300 gallon also needs a metal support sheet to support the tank beyond the saddles. The 200 gallon does NOT use the support sheet. Optionally, the saddles may be mounted on top of a pedestal bracket to raise the tank an additional 6", 16" or 22-5/8".


Kit Numbers:

530-00-200150—White 200 Gallon Tank Kit

530-00-200250—Yellow 200 Gallon Tank Kit

530-00-300100—White 300 Gallon Tank Kit

530-00-300200—Yellow 300 Gallon Tank Kit





SurePoint Ag Systems Fertilizer Tank Safety and Warnings



SurePoint Ag Systems <u>does not</u> recommend transporting your implement with full fertilizer tanks. Doing so can result in damage to brackets and implement.



Remember to wear proper PPE (*Personal Protective Equipment*) when installing SurePoint Ag Systems fertilizer tank kits. Proper PPE includes gloves, foot and eye protection, and hearing protection.



SurePoint Ag Systems fertilizer application systems require winterization when not in use. Refer to your product manual for winterization procedures.

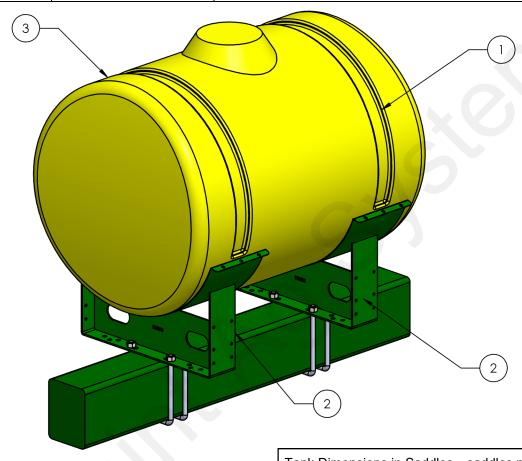
Revised: 3/20/2024

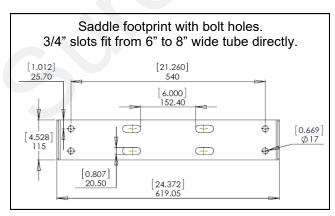
Failure to follow the above warnings can result in personal injury, damage to your SurePoint Ag Systems products, and damage to your implement.



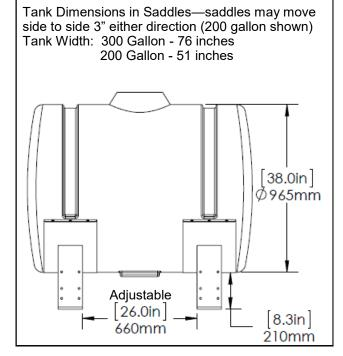
Parts List and Exploded View

ITEM NO.	PART NUMBER	DESCRIPTION	QTY.
1	525-2055	2" Strap Kit	2
2	420-1104A1 - BK/GN	Black/Green 38" Tank Saddle	2
3	727-02-xxxxxx	Horizontal Tank - 200 Gal - White/Yellow - 38"Ø	1





396-001610 - 38" Diameter Tank Kit Instruction Sheet

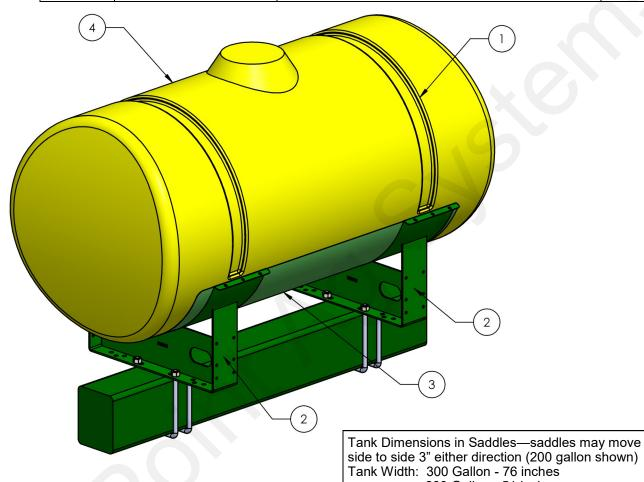


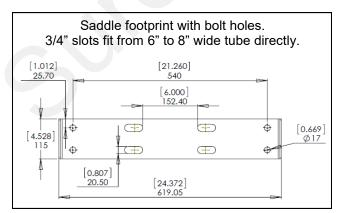
Page 3 © 2014-2024 SurePoint Ag Systems, Inc.



Parts List and Exploded View

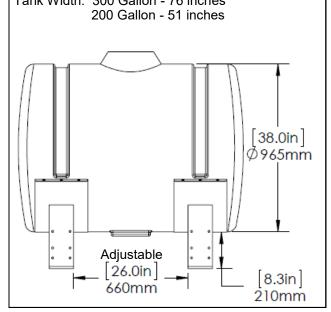
ITEM NO.	PART NUMBER	DESCRIPTION	QTY.
1	525-2055	2" Strap Kit	2
2	420-1104A1 - BK/GN	Black/Green 38" Tank Saddle	2
3	420-1106A1 - BK/GN	300 Gallon Tank Support Sheet	1
4	727-02-xxxxxx	Horizontal Tank - 300 Gal - White/Yellow - 38"Ø	1





396-001610 - 38" Diameter Tank Kit Instruction Sheet

Page 4 © 2014-2024 SurePoint Ag Systems, Inc.





Step by Step Instructions

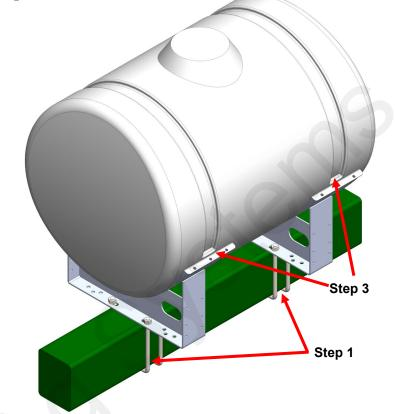
Tank Mounting Instructions:

<u>Step 1</u>: Loosely U-bolt each saddle to planter/implement frame.

<u>Step 2</u>: Inspect tank and brackets for proper clearance and tighten all bolts.

<u>Step 3</u>: Set tank in saddles and strap tank in place.

NOTE: Please remember to tighten straps again once the tank has been filled.



Pedestal Mounting Instructions:

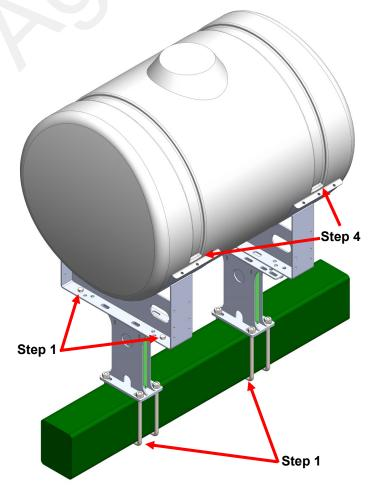
<u>Step 1</u>: Loosely U-bolt pedestal bracket to planter/implement frame.

<u>Step 2</u>: Attach each saddle to pedestal with quantity four 5/8" x 1" bolts, washer and flange nut (8 sets per tank).

<u>Step 3</u>: Inspect tank and brackets for proper clearance and tighten all bolts.

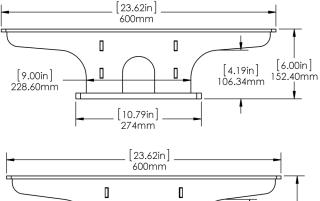
<u>Step 4</u>: Set tank in saddles and strap tank in place.

NOTE: Please remember to tighten straps again once the tank has been filled.





Optional Items that may be suggested for this equipment.



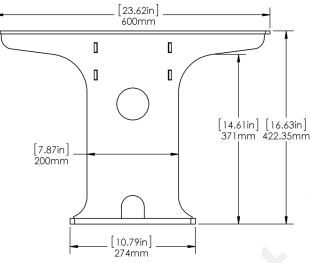
Kit Description:

6" Pedestal Kit for Saddles

Kit Numbers:

526-02-200275 (Black)

526-02-200280 (Green)



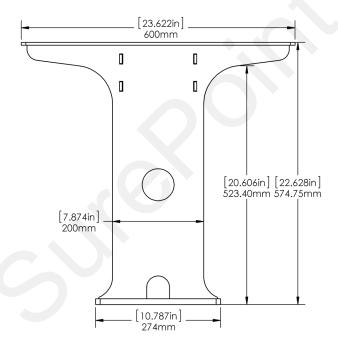
Kit Description:

16" Pedestal Kit for Saddles

Kit Numbers:

526-02-200300 (Black)

526-02-200305 (Green)



Kit Description:

22-5/8" Pedestal Kit for Saddles

Revised: 3/20/2024

Kit Numbers:

526-02-200350 (Black)

526-02-200355 (Green)