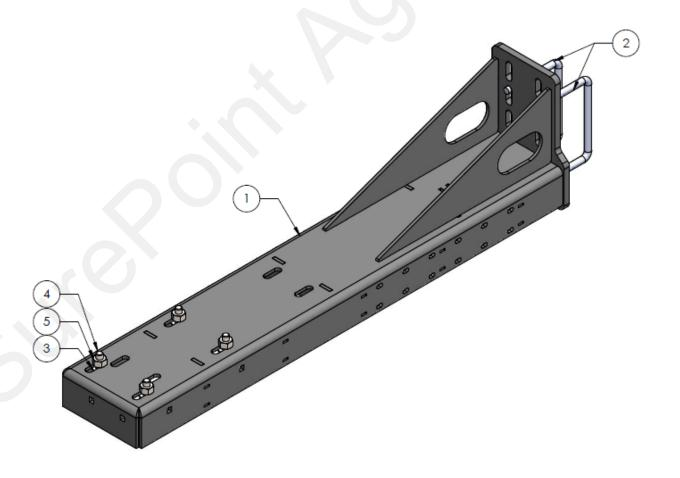


396-001490 John Deere DB Planter PumpRight

Mounting Bracket

Kit Number: 515-03-200800 Kit Description: John Deere DB Pump Mounting Kit

ITEM NO.	PART NUMBER	DESCRIPTION	QTY.
1	400-5100Y1	Bar Mounted Pump Mountiung Bracket	1
2	380-1017	1/2" U-Bolt Kit - fits 6" x 4" tube	2
3	330-08	1/2" Flat Washer	4
4	300-080104-5	1/2" x 1-1/4" Hex Head Bolt-G5	4
5	323-08	1/2" Flange Nut	4

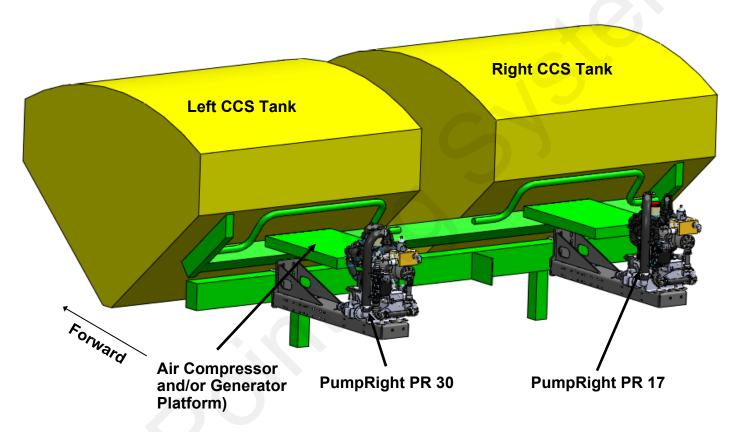


Revised: 6/22/2022

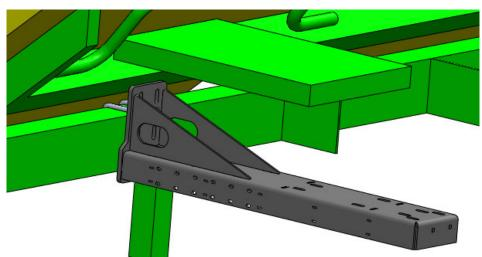


Kit Description

SurePoint PumpRight Pumps can be mounted off the rear of the CCS Tank Support Structure on DB Planters. Each 515-03-200800 Bracket Kit will mount one PumpRight. The Bracket Kit can be used on both the left and right sides to mount two PumpRights on one planter as shown below.



- 1. Mount the 5100Y1 bracket to the 6" x 4" bar under the CCS tanks using the provided U-Bolts. Depending on desired mounting location, the bracket can be placed on either side of the 3" x 3" support leg.
- Be sure to tighten the U-Bolts well before operation.



Page 2 © 2014-2022 SurePoint Ag Systems, Inc.

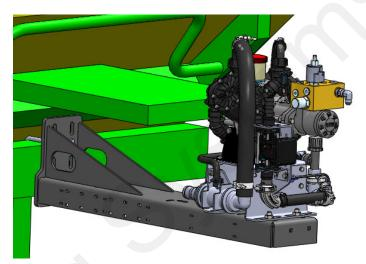


PumpRight Installation

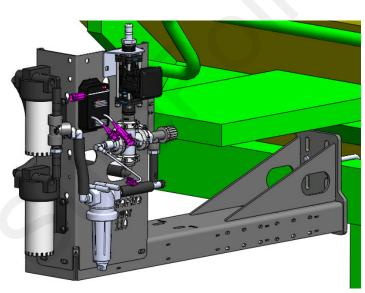
The John Deere DB Pump Mounting Kit can be used to mount the PumpRight GEN 2 PR17, PR30, PR40, and Tower electric pumps

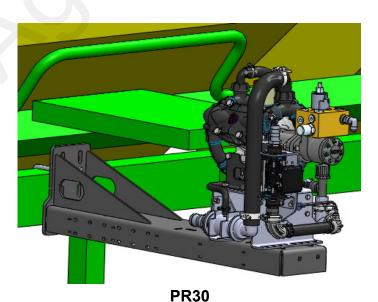
Instructions:

- Set the pump on the bracket. Face the inlet plumbing for the pump towards the front of the planter for easiest installation and maintenance.
- 2. Attach the PumpRight with the four provided 1/2"x1-1/4" bolts (300-080104-5). Make sure the pump is mounted in the shown configuration to avoid obstructions.
- For Tower pumps, use the square mounting holes on the front and side of the 5100Y1 bracket for mounting. Use provided 3/8" hardware to fasten the Tower to the bracket.



PR17





Revised: 6/22/2022

Tower

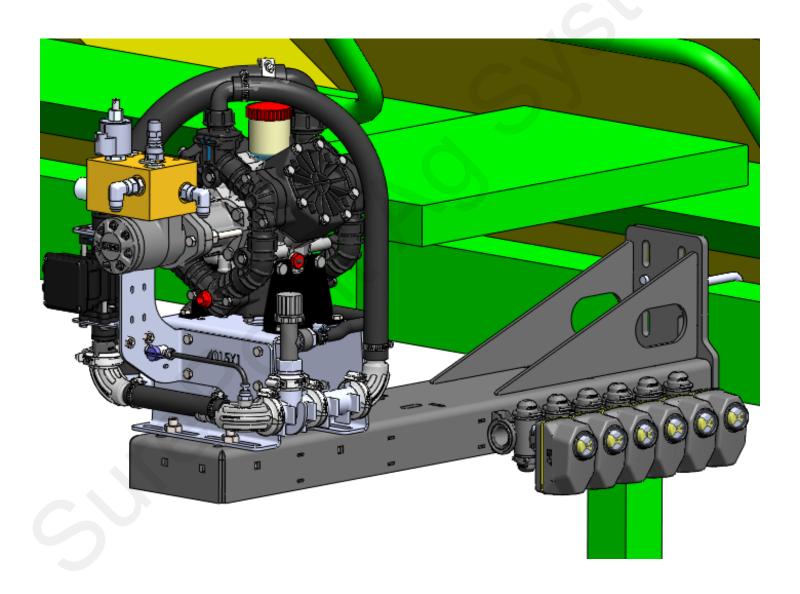


Optional Section Valve Installation

KZ Section Valves can also be mounted to the side of the 400-5100Y1 pump mounting bracket

Instructions:

1. For KZ Section Valves, use the respective bolts and hardware provided with the particular valve kit ordered. Valves can be added to either side of bracket.



Revised: 6/22/2022