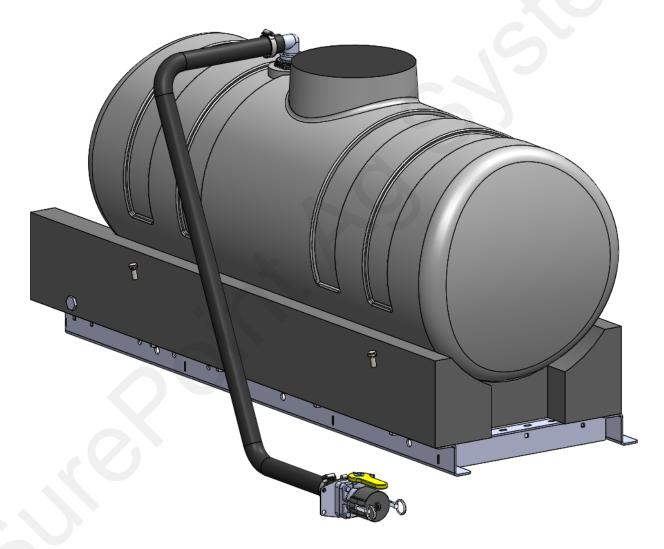


396-001330

Accelerator Tank Fill Kit 2" Flange Fittings with 1-1/2" Hose

Kit Number: 520-00-1010



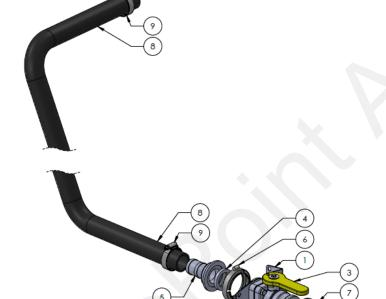
Tank kit not included

Revised: 4/25/2023



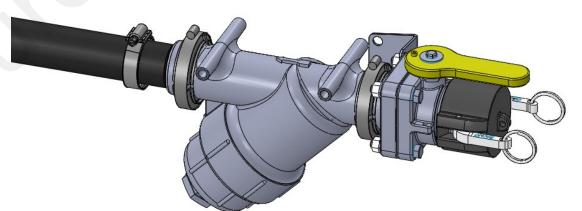
Parts List 515-03-201100

ITEM NO.	PART NUMBER	DESCRIPTION	QTY.
1	102-200VBR-90	2" Mounting Bracket - 90 Degree	2
2	102-200VBR	2" Mounting Bracket - Straight	1
3	102-200VSFCF	200 Series Manifold x 2" Male Quick Coupler Std Port Valve	1
4	105-150G	1-1/2" EPDM Gasket	2
5	105-200150BRB	2" Manifold x 1-1/2" Barb	1
6	105-FC200	2" Manifold Clamp	2
7	106-200CAP	2" Cap	1
8	280-150-ENF	1-1/2" Enforcer Fertilizer Solution Hose	1
9	350-PS238	Pressure Seal HD Clamp, Size 238 - 1.625" - 2.125" (1-1/4" - 1 -1/2" ENF, WBS or AG200 hose)	2
10	384-1004	Hardware Kit - Qty 6 Size 12 x 1-1/4" Self Drilling Screws with Qty 4 5/16" Fender Washers	1
11	384-1095	Hardware Kit - 3/8" Hex Cap Bolts and 3/8" Flange Nuts	1
12	396-001330	Accelerator Tank Fill Instructions	1



- 1. Assemble fittings as shown below, using manifold clamp and gaskets.
- 2. Using the provided hose clamps, secure hose between valve assembly and Accelerator tank hose barb.
- 3. Using either mounting bracket, secure valve assembly to desired location using hardware in kits provided.

Check for any clearance issues and tighten hardware.



Shown with strainer (not included) and 90 degree mounting bracket.